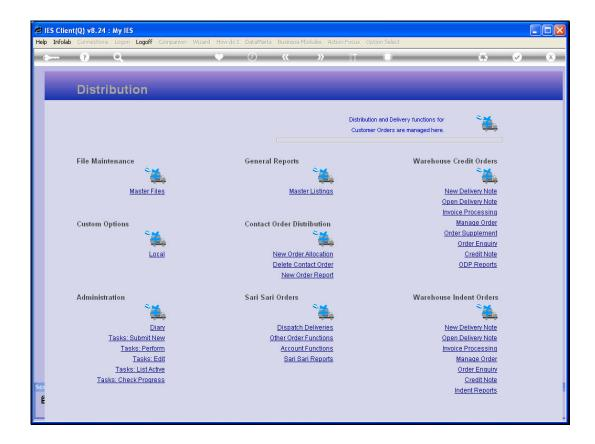
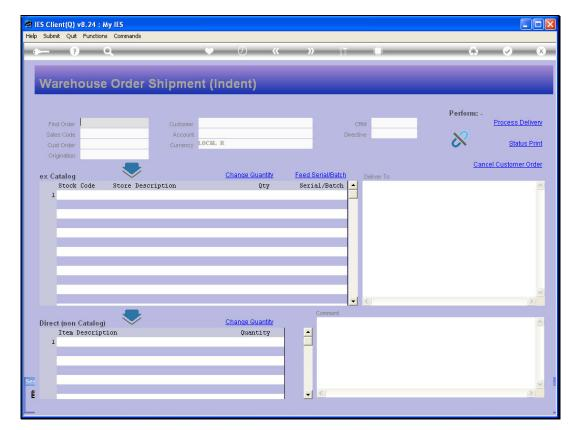
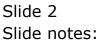
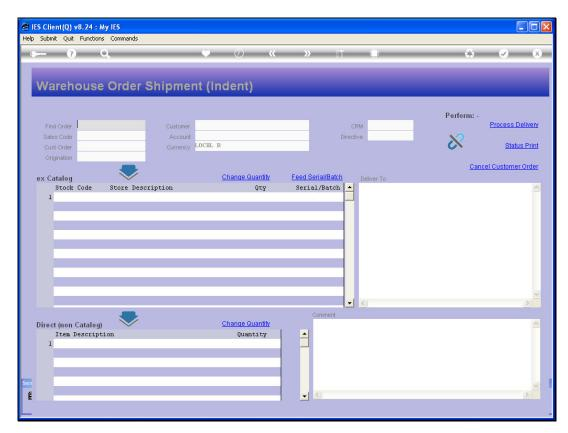
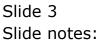
Slide 1



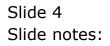




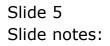




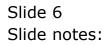
tions Commands					
۹	Ý	<i>(</i>) ()	» 11 I	\$	Ø
se Order S	hipment (indent)			
				Perform: -	
	Customer		CRM		Process Deliv
		(, p	Directive	X	Status P
	Currency Course	I K			<u>oraido r</u>
				Ca	incel Customer Ori
		Change Quantity	Feed Serial/Batch Deliver		
Store Descri	ption	Qty	Serial/Batch 🔺		
et balan					2
		Change Quantity	Comment		2
og) 🗸		<u>Change Quantity</u> Quantity			<u>1</u>
		<u>Change Quantity</u> Quantity			3
og) 🗸					3
og) 🗸					3
og) 🗸					
	se Order S	se Order Shipment (Customer Account	Customer Account Currency LOCAL R Change Quantity	Customer Account Currency Change Quantity Ceed Serial/Batch Deliver	Customer Account Currency Customer Currency Currency Change Quantity Customer



In Infolab Connections	My IES	d Howdo I DataMarts Busine	ss Modules Action Facus Option Select	
• ()		• Ø «		\$ Ø (X
Warehouse	e Order Shipmer	nt (indent)	_	_
Find Order 216	Customer		CRM	Perform: - Process Delivery
Sales Code	Account		Directive	×2
Cust Order	Currency	LOCAL R		Status Print
Origination	_			Cancel Customer Order
ex Catalog		Change Quantity	Feed Serial/Batch Deliver To	
Stock Code	Store Description	Qty	Serial/Batch	A 1
1				
SINGLE SELECT: VALU				
SELECT ONE OF T				
1 07306*0000216	Order OO	00216 Cust: Grabowsk	i, Theresa Acct: 07306	
<u> </u>				
	Selec	t ALL Show Full Line	Cancel OK	-
	Selec	It ALL Show Full Line		-
Vex Pre Add Ins Ed		:t ALL Show Full Line	Cancel OK	<u>×</u>
Direct (non Catalog	d <u>D</u> el	Change Quantity		
Direct (non Catalog Item Descrip	d <u>D</u> el			<u>×</u>
Direct (non Catalog	d <u>D</u> el	Change Quantity		
Direct (non Catalog Item Descrip	d <u>D</u> el	Change Quantity		
Direct (non Catalog Item Descrip	d <u>D</u> el	Change Quantity		
Direct (non Catalog Item Descrip	d <u>D</u> el	Change Quantity		-



Submit Quit Functi			aller contract contractor	
	Q	• 0 «	» it 🔲	\$ Ø
Warehous	e Order Shir	oment (Indent)		
marchious				
216		-		Perform: - Process Deli
Find Order 216 Sales Code		ustomer	CRM	Flotess Dell
Cust Order		LOCAL R	Directive	Status F
Origination				
				Cancel Customer Or
ex Catalog Stock Code	Store Descriptio	<u>Change Quantity</u> n Qty	Feed Serial/Batch Deliver To Serial/Batch	
E				
E				
Vex Pre Add ins 1			Comment	٥
Direct (non Catalo	g) 💙	<u>Change Quantity</u> Quantity	Comment	
	g) 💙	<u>Change Quantity</u> Quantity		2



IES Client(Q) v8.24 : My IES Help Submit Quit Functions Comr	nands	
• 0 Q	🕈 🕗 « 🔺 🗊 📑 🖨	 ×
Find Order Sales Code Cust Order Origination ex Catalog Stock Code Stox 1 3007058 01	Selection Dialog Cancel Customer Order Please confirm that this Customer Order (or remainder of it) must be Cancelled. Next Net: This is an irreversible action, and the same Order Number cannot be used again for the same Quit Note: Any Items already delivered will be unaffected.	Process Delivery Status Print Customer Order
Direct (non Catalog) Item Description	Change Quantity Quantity	

Slide 7

Slide notes: An order can also be cancelled if it is already in part delivered. At cancellation time, all Items that are as yet undelivered are cancelled.

IES Client(Q) v8.24 : My IES Help Submit Quit Functions Comm	ands	
• () Q	🎔 🕗 « 🔉 🏦 🖬 🛟	 ×
Find Order 07306*0000210 Sales Code tt Origination contact ex Catalog Stock Code Stock Stock Code 01	Selection Diatog Cancel Customer Order Please confirm that this Customer Order (or remainder of it) must be Cancelled. Note: This is an irreversible action, and the same Order Number cannot be used again for the same Quit Note: Any Items already delivered will be unaffected.	Process Delivery Status Print Customer Order
Direct (non Catalog) Item Description	Change Quantity Quantity	N N N

